**GLOBALTRUST SOCIAL MEDIA ANALYTICS** PARTNERS

"If you come with us, we will share with you whatever good things the Lord gives us." Numbers 10:32

### Facebook Trends How many saw our ads and content?

| Paid Reach ()  |                        |
|----------------|------------------------|
| 107,811 ↑ 100% | Spent \$85 for 3 posts |

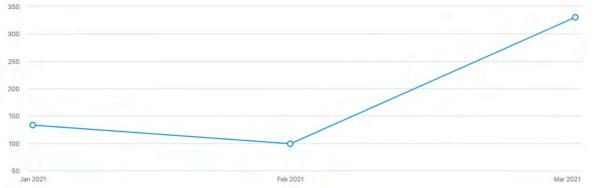
Facebook Page Reach () 224,253 A 1.8K%

#### Facebook Content How did our content perform?

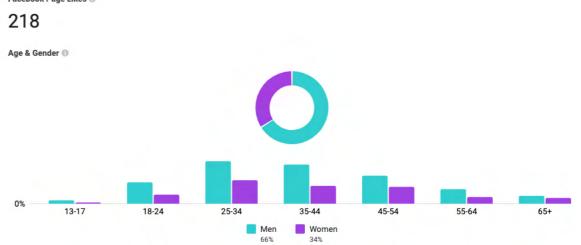


| Recent Content ↑↓                                | Content Type       | ↓ Reach | ↑↓ Likes and Reactions | ↑↓ Comments |
|--|--------------------|---------|------------------------|-------------|
| Need help in putting you<br>Wed Mar 3, 5:52am    | <b>()</b> <i>I</i> | 152.8K  | 138                    | 2           |
| Post: "Need help in putti<br>Mon Mar 22, 1:26am  | đ                  | 146.6K  | 109                    | -           |
| We invite you to journey<br>Tue Feb 16, 4:20am   | <b>()</b> <i>I</i> | 5.4K    | 93                     | 2           |
| Post: "We invite you to jo<br>Tue Feb 16, 6:25am | đ                  | 4.7K    | 66                     | -           |
| Great second GTP visit t<br>Sat Mar 20, 11:54am  | 0                  | 1.1K    | 65                     | 1           |

### LinkedIn Impressions How many view our updates?

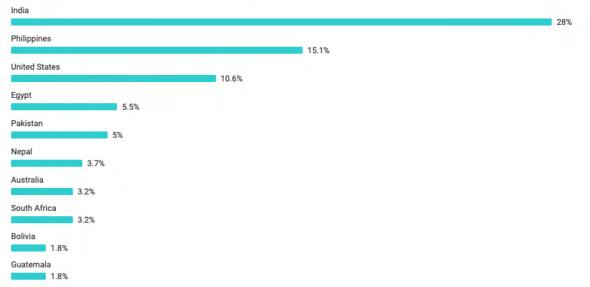






1 JANUARY TO 31 MARCH 2021

# Facebook Top Countries Where are our likes?



## LinkedIn Visitors Who visits our page?

